# UPDATE ON RATIFICATIONS AND NOTIFICATIONS

WTO Secretariat 20 October 2020



## RATIFICATION UPDATES



## FOUR RATIFICATIONS SINCE LAST MEETING

Tanzania 08/04/20

Vanuatu 06/05/20

Tunisia 17/07/20 Colombia 06/08/20



#### Ratifications

The Trade Facilitation Agreement (TFA) entered into force on 22 February 2017 when the WTO obtained the two-thirds acceptance from its 164 Members.



### GOOD NEWS!





DEVELOPING
MEMBERS HAVE
100% RATE OF TFA
IMPLEMENTATION
COMMITMENTS


In addition to the 9 developing Members that designated all TFA provisions in Category A:

Chile; Hong Kong, China; Israel; Rep. of Korea; Mexico, Kingdom of Saudi Arabia; Singapore; Chinese Taipei and Turkey...

...6 developing Members have reached 100% implementation of the TFA as their category B designations are now due to be applied according to their notifications:

Brazil; China, Georgia; Macao China; North Macedonia and Oman.

## NOTIFICATION DEADLINES



#### **RECENT NOTIFICATION DEADLINE**

LDC'S TO
NOTIFY
CATEGORY B
DEFINITIVE
DATES BY
22/02/2020

- 84% of LDCs (27 Members) notified their category
   B definitive dates before the deadline
- 9 LDCs requested an extension of time to notify these dates:
  - 4 have already provided the dates: Afghanistan; Lao PDR, Senegal and Solomon Islands.
  - the remaining 5 Members are required to notify these dates by 21 February 2021: Burkina Faso; Chad, Djibouti; Mauritania and Sierra Leone.


#### **NEXT NOTIFICATION DEADLINE**

LCD'S TO NOTIFY CATEGORY C INDICATIVE DATES BY 22/02/2021

Out of the 33 LDC Members that have notified Category C designations to date:

76% (25 Members) have already notified these dates ahead of the deadline

## IMPLEMENTATION PROGRESS

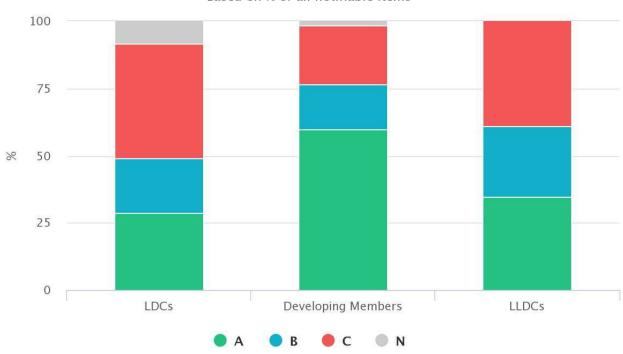


## IMPLEMENTATION NOTIFICATIONS

43 notifications received since the last meeting

#### Share of Categories A, B, C by grouping

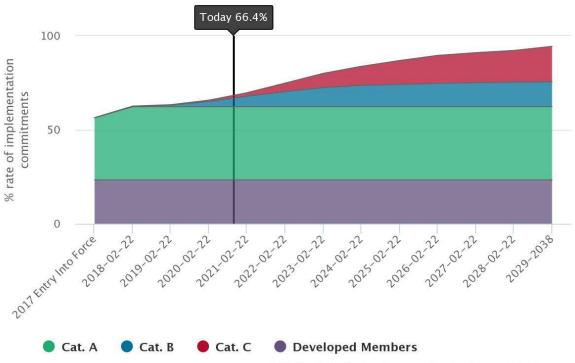
Based on % of all notifiable items



THE RATE OF TFA IMPLEMENTATION COMMITMENTS FOR THE ENTIRE MEMBERSHIP STANDS AT 66.4% TO DATE

#### Timeline of implementation commitments

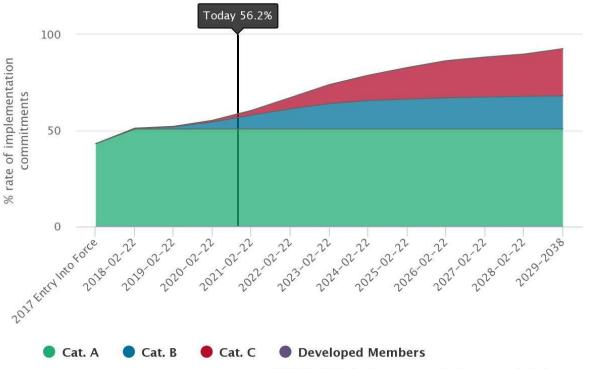
Based on implementation commitments by all WTO Members over time



THE RATE OF TFA IMPLEMENTATION COMMITMENTS OF DEVELOPING + LDCS MEMBERS STANDS AT 56.2% TO DATE

#### Timeline of implementation commitments

Based on implementation commitments by all WTO Members over time **Grouping**: LDCs, Developing Members





### Rate of TFA implementation commitments


*Timeline* 

#### Developed, developing and LDCs



Based on notification data and developed Members commitments

### TRANSPARENCY



## 40 NOTIFICATIONS SINCE THE LAST MEETING



Article I.4

32



Article I 0.4.3

33



Article I 0.6.2

30



Article I 2.2.2

25

### BROKEN LINKS





After a digital spring and summer cleaning in which members kindly provided 20 revised notifications...

..the number of broken links went down to **400** 

Work continues...

Thank you!



# TECHNICAL ASSISTANCE AND CAPACITY BUILDING



## 18 NOTIFICATIONS SINCE THE LAST MEETING



Articles 22.1 & 22.2



Article 22.3

4

14

#### **UPDATES**

#### **Database**

- NEWS: we are working on adding more tools and functionalities to analyse implementation progress and make general improvements to the site
- The database has a tool that detects broken web-links in transparency notifications. A report identifying broken links can be provided to Members
- Visit the TF committee page to access all **experience-sharing presentations** made during the meetings:

https://tfadatabase.org/trade-facilitation-committee

