

Silvia Sorescu Emerging Policy Issues Division Trade and Agriculture Directorate (TAD), OECD

WTO Committee on Trade Facilitation
Dedicated Session on Assistance and Capacity Building
21 October 2021





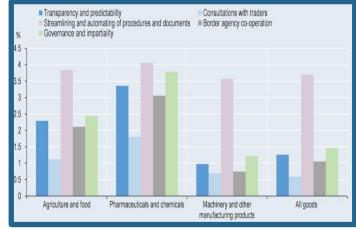
Trade facilitation analysis at the OECD: Mapping opportunities and challenges in the implementation of the WTO TFA

Mapping implementation progress and challenges through the OECD **Trade Facilitation Indicators (TFIs)**database

Recent analysis
quantifying economic
benefits of TF reforms

What next? TF and supply chains resilience









OECD Trade Facilitation Indicators (TFIs) dataset

policy tools: 11 policy areas & 155 measures (full spectrum of border procedures) & 163 economies & 4 years, since 2012

TRANSPARENCY AND PREDICTABILITY

- (A) Information availability
- (B) Involvement of the trade community
- (C) Advance rulings
- (D) Appeal procedures
- (E) Fees and charges

FORMALITIES STREAMLINING

- (F) Documents
- (G) Automation
- (H) Procedures

BORDER AGENCY CO-OPERATION

- (I) Domestic border agency co-operation
- (J) Cross-border agency co-operation

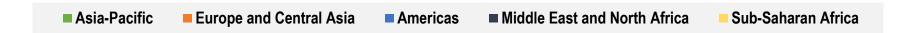
GOVERNANCE

(K) Governance and impartiality

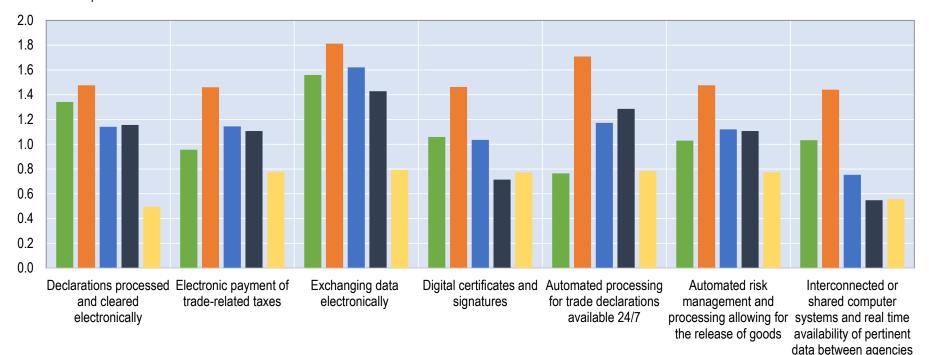
- strongly linked to the areas covered by the WTO Trade Facilitation Agreement
- variables seek to reflect both the regulatory framework and delve to the extent possible into the state of implementation of trade facilitation measures



TFIs dataset: Mapping state of play and implementation challenges in selected areas automating and streamlining border processes



2 = maximum performance



Source: OECD Trade Facilitation Indicators (TFIs) (2020).

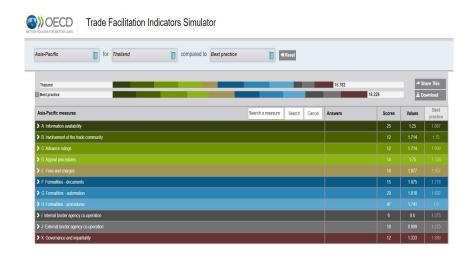


TFIs visualisation tools: Mapping implementation progress, challenges and areas for action

Compare your Country

Average trade facilitation performance, 2019 0.000 Change year: click on a jurisdiction to access a detailed summary

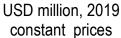
Policy Simulator

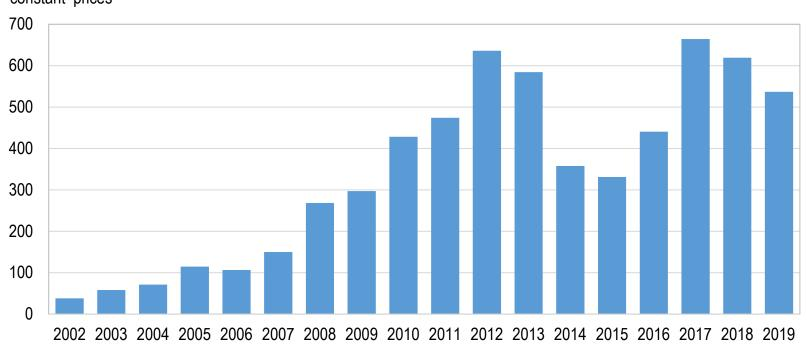




Mapping the evolution of Aid for Trade Facilitation

Aid for Trade Facilitation, commitments, 2002-19






Source: OECD Query Wizard for International Development Statistics (2021), stats.oecd.org/qwids.




>>

Recent analysis quantifying economic benefits of TF reforms

- ➤ Comprehensive trade facilitation reforms in areas covered by the WTO TFA -- can reduce trade costs by between 10%-18%
- ➤ Even modest improvements across selected areas -- transparency and predictability, automating and streamlining procedures, border agency cooperation -- can each enhance trade in goods sectors such as agro-food, pharmaceuticals and chemicals, machinery by up to 4%










Recent analysis quantifying economic benefits of TF reforms

- ➤ Even small improvements in the trade facilitation environment can increase the probability of an MSME becoming an exporter by up to 3% in both developing and developed countries
- ➤ Areas such as automation of border procedures can increase MSMEs exports by between 4.5%-6.5%
- ➤ Continued improvements in trade facilitation policies such as transparency, automation and streamlining of processes at borders, as well as border agency cooperation can each enhance parcel exports -- including those that are digitally ordered -- by between 6% 14%







What next? TF as a key to resilient supply chains

Keys to resilient supply chains: Policy tools for preparedness and responsiveness





>>


What next? Update cycle 2021-22 TFIs

- Finalisation of individual datasheets based on information from publicly available sources; factual check and gap filling stage until early 2022
- Accompanying report by March-April 2022
 - thematic focus on domestic and external border agency cooperation, including its role during the COVID-19 pandemic
- Visualisation tools Q2 2022
- Using updated dataset to renew estimates of costs savings from TF reforms in progress - in 2022



What next? Delving into specific sectors

➤ Feasibility assessment (*October 2021*) identifying specific TFIs of relevance to agro-food products, including: documentation requirements or border controls related to sanitary and phytosanitary measures and technical barriers to trade, automation and streamlining of border formalities





>>

Thank you for your attention!

silvia.sorescu@oecd.org



Access all of the information from the Trade & Agriculture Directorate at:

www.oecd.org/tad

You can reach us via e-mail by sending your message to the following address:

tad.contact@oecd.org

We invite you to connect with us on Twitter by following:

@OECDtrade
@OECDagriculture